

Radoslaw Jez, Aleksander Polit, ABB Corporate Research Center, Krakow, Poland

#### Influence of air-gap length and crosssection on magnetic circuit parameters COMSOL CONFERENCE

2014 CAMBRIDGE



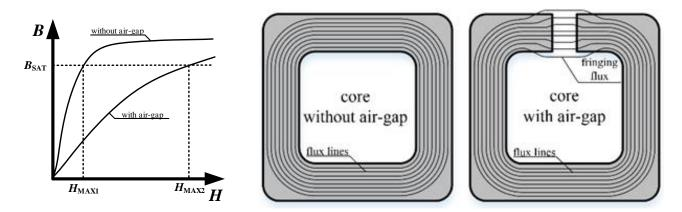
## Influence of air-gap length and cross-section on magnetic circuit parameters Agenda

- 1. Introduction
- 2. Computational methods
- 3. Use of Comsol Multiphysics
- 4. Results
- 5. Conclusions



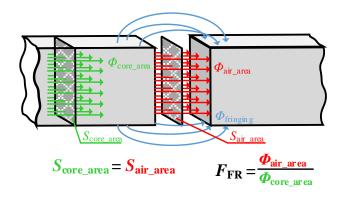
## Influence of air-gap length and cross-section on magnetic circuit parameters Introduction

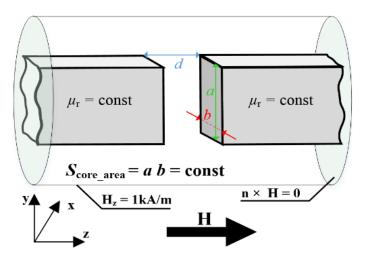
- Magnetic inductors and transformers are the fundamental components for PE devices (high frequency filters, EMC chokes, energy storages, galvanic insulations)
- Air-gap significantly modifies the parameters of magnetic circuit
- The optimal selection of shape and dimensions of air-gap is very important from designing point of view





### Influence of air-gap length and cross-section on magnetic circuit parameters Computational methods

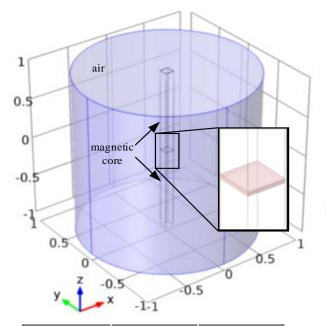




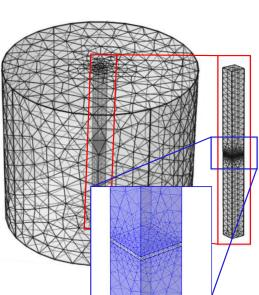
- AC/DC module was applied for the calculations
- By varying cross-section and air-gap optimal solutions for this kind of magnetic circuit are proposed
- The magnetic flux in the core is produced by external vector of magnetic field additional boundary condition to surfaces of model ( $H_x$ =0;  $H_y$  = 0;  $H_z$  = 1000 A/m)
- Determination of total magnetic flux amount in the magnetic core crosssection compare to the magnetic flux in the air-gap area with the same crosssection as magnetic core - F<sub>FR</sub> (factor of magnetic fluxes ratio)

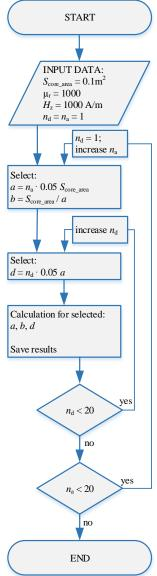


#### Influence of air-gap length and cross-section on magnetic circuit parameters Use of Comsol Multiphysics



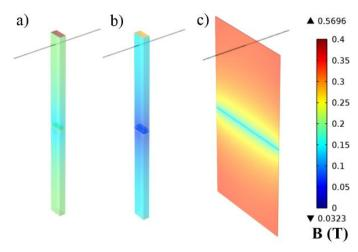
	Minimum	Maximum
Time	8 s	312 s
Physical memory	12.52 GB	14.62 GB
Virtual memory	13.60 GB	14.86 GB
Degrees of freedom	157 162	4 058 514



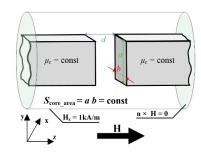


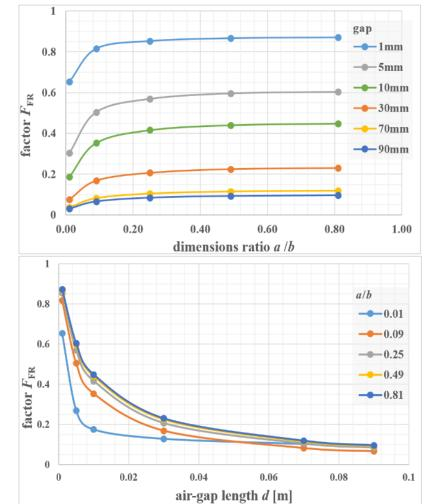


### Influence of air-gap length and cross-section on magnetic circuit parameters Results



- Magnetic flux distribution for exemplary cases of FEM analyses:
- a) base case with given ratio of cross-section and given length of air-gap,
- b) case with the same (as case "a") ratio of cross-section and bigger length of air-gap, c) case with different ratio of crosssection and the same length of air-gap (as case "a").







# Influence of air-gap length and cross-section on magnetic circuit parameters Conclusions

- COMSOL Multiphysics® software is a useful software for electromagnetic calculations of complex and sophisticated geometries
- FEM analyses allows to determine optimal dimensions of magnetic core cross-section, magnetic core dimensions ratio and level of fringing flux
- FEM calculation allows to optimise the magnetic circuit for specific requirements of applications (no fringing flux, strictly defined fringing flux, etc.)
- Determining of optimal length of air gap and dimension ratio of magnetic core cross-section is a one of the most crucial aspects in a designed process of optimised inductors
- Obtained results are useful for design engineers in the optimisation process of inductors and transformer designs



#### Thank you very much for your attention!

I also would like to invite you to see the poster: 23

Influence of air-gap length and cross-section on magnetic circuit parameters



### Power and productivity for a better world<sup>™</sup>

